





WYOMING

BEAD Program Impact Assessment

Eligible Locations

How many unserved/underserved locations are eligible for BEAD funding?

23% **61K LOCATIONS**

OF WYOMING LOCATIONS LACK **HIGH-SPEED BROADBAND IN JUN 2023**

VS. 9% STATE/TERRITORY AVERAGE

UNSERVED LOCATIONS, JUN. 2024



28.8K **LOCATIONS**

Are estimated to lack broadband access at 25/3 Mbps

UNDERSERVED LOCATIONS, JUN. 2024



17.9K **LOCATIONS**

Are estimated to lack broadband access at 100/20 Mbps

These locations are primarily in rural areas and are eligible for BEAD funding to deploy broadband service.

Total Funding

How much capital funding is the State/Territory estimated to have?

\$348M

IN BEAD FUNDING HAS BEEN **ALLOCATED TO WYOMING**

VS. \$743M STATE/TERRITORY AVERAGE

ESTIMATED BEAD FUNDING:

BEAD Funds allocated by NTIA

\$348B

Estimated Provider Match

\$140M

Estimated Total Capital

\$488M

The provider match is estimated using a high-level service provider business case. See national summary deck for full details.

Deployment

How many locations can be covered with fiber and other technologies?

\$93M-\$348M OF BEAD FUNDS IS REQUIRED TO **BUILD HIGH-SPEED BROADBAND** TO ALL ELIGIBLE LOCATIONS

DEPLOYMENT SCENARIOS:



Baseline Fiber

ກຸດດຸກ Maximum **Fiber**

100% LOCATIONS **REACHED**

9% **FIBER LOCATIONS**

100% **LOCATIONS REACHED**

30% **FIBER LOCATIONS**

\$233M **TOTAL CAPITAL COST**

\$255M REMAINING BUDGET

\$488M **TOTAL CAPITAL COST**

\$--M **REMAINING BUDGET**





Estimate Eligible Locations

Wyoming | Estimated Eligible Locations for BEAD Projects

	Unserved (less than 25Mbps/3Mbps)	Underserved (less than 100Mbps/20Mbps)	Location Distribution in June 2024
June 2023 FCC Broadband Locations	39.8K	20.9K	Served Underserved Unserved 263.0K
 Subsidy Program Funded Locations¹ 	6.7K	3.0K	216.3K B 17.9K 6.8% of location are underserved.
Incremental Build ² (13% annual build, for 12 months)	4.3K		46.7K A 28.8K 10.9% of location are unserved Wyoming
Jun. 2024 Estimated Eligible Locations	28.8K A	17.9K B	We estimate 18% of locations will be eligibl for BEAD Project Funding in Wyoming

^{1.} Locations with "commitments" to receive support from federal subsidy programs

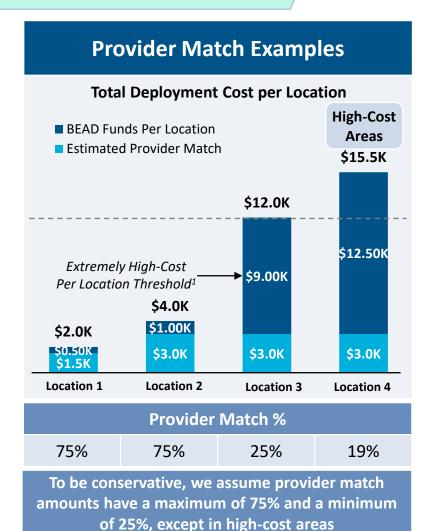


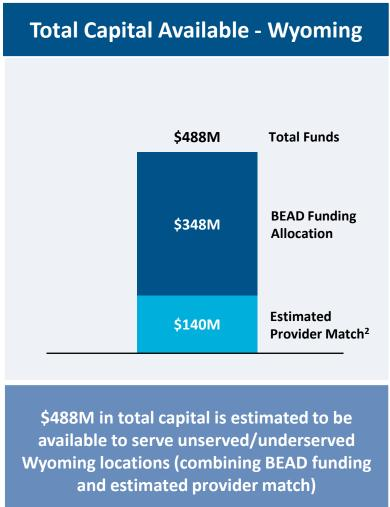


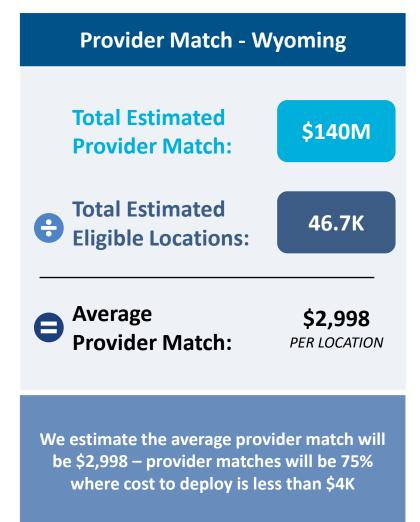
^{2.} Given the uncertainty around the magnitude of locations moving from unserved to underserved, we have not made incremental builds adjustments to underserved locations BEAD eligible locations does not account for state-specific eligibility rules set forth in Initial Proposals Source: Cartesian, FCC National Broadband Map (June 2023 data, released in November 2023)

Calculate BEAD Funding

Wyoming | BEAD Funding & Estimated Provider Match





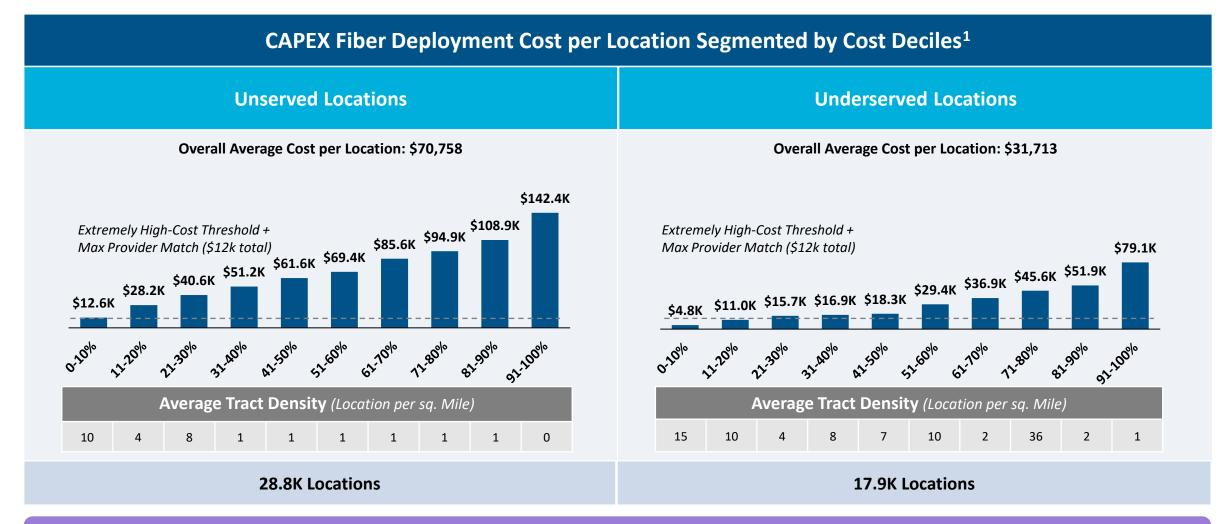




^{1.} The model uses a \$9k threshold, however, States/Territories will individually need to determine their appropriate extremely high-cost threshold

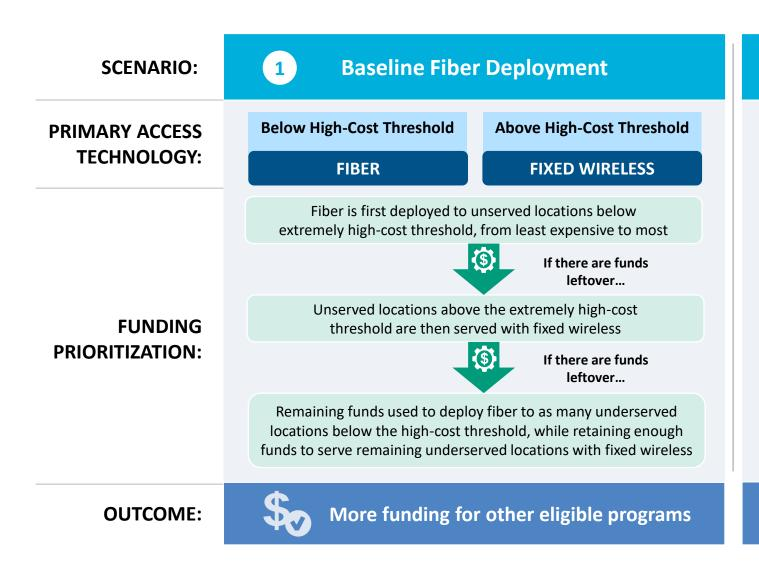
^{2.} In reality, providers will determine the viable level of match funding for each project using a business case model. They will be willing to contribute a greater match in some locations and less in others. Locations which are hardest to serve may need to be fully funded by BEAD with no match. Competitive bidding should drive provider matches towards this level. Source: Cartesian, FCC National Broadband Map (June 2023 data, released in November 2023), Benton, NTIA

Wyoming | Cost to Deploy Fiber by Decile



Over 5% of locations are estimated to fall below the High-Cost Threshold + Provider Match







Below High-Cost Threshold

Above High-Cost Threshold

FIBER

FIBER & FIXED WIRELESS

Fiber is deployed to low-cost areas first across both unserved and underserved locations

Model optimizes to maximize fiber locations and achieve full coverage within budget

As many locations as possible are served with fiber, while leaving budget for fixed wireless when 100% fiber coverage is not possible



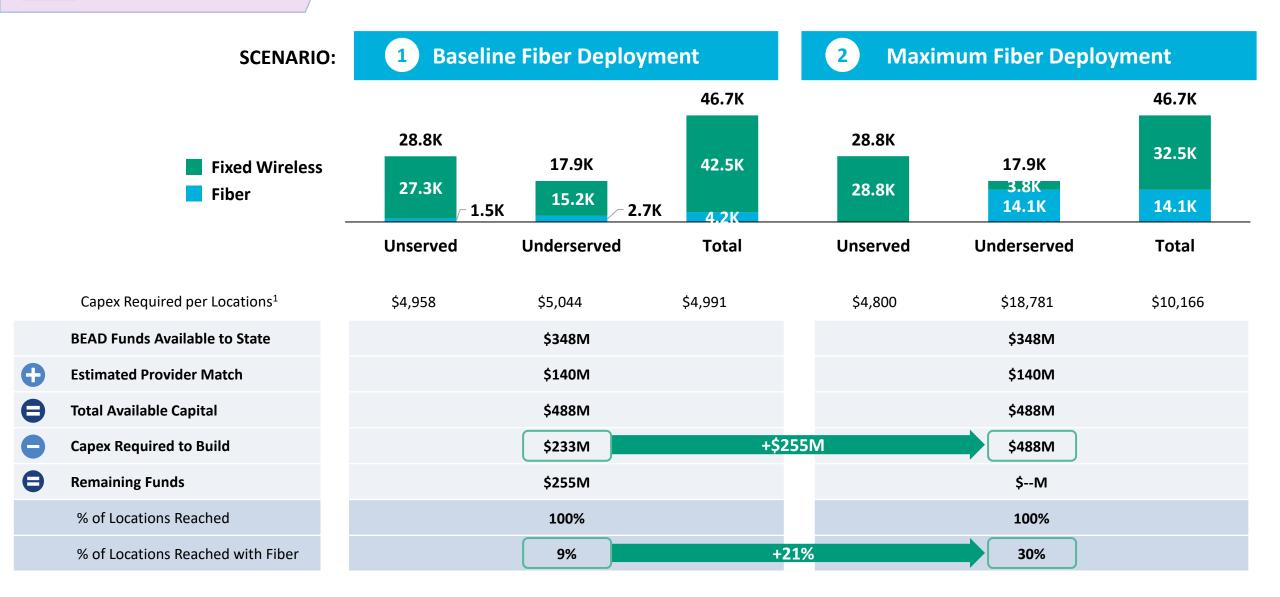
More locations reached with fiber





Develop Deployment Scenarios

Wyoming | Scenario Analysis Results







Wyoming | Conclusion



Funding Summary



Key Findings

Wyoming is expected to receive

\$348M in BEAD funding



\$140M in estimated provider matching

We estimate the funding is sufficient to reach all of Wyoming's 46.7K eligible locations with high-speed broadband

Wyoming will need to decide how far to deploy fiber while considering the trade-off of having higher fiber coverage vs. retaining funds for other BEAD eligible programs

A Baseline Fiber Deployment...



Maximizing Fiber...

- Leaves \$255M additional funds for affordability programs
- Reaches 9% of locations with fiber
- Requires 91% to be reached with other tech.

- Exhausts funds without leaving additional funds for affordability programs
- Reaches 30% of locations with fiber
- Requires 70% to be reached with other tech.

States/Territories will set their own extremely high-cost threshold and may choose a threshold or funding paradigm different from these two scenarios

Wyoming | ACA Connects Members

Member Name
All West Utah, Inc.
Clarity Telecom, LLC dba Bluepeak
Consolidated Communications, Inc.
Golden West Cablevision, Inc.
Tongue River Communications, Inc.
Tri County Telephone Association, Inc.
Uintah Basin Electronic Telecom dba Strata Network
Vyve
Windbreak Cable

VERSION 4.0





www.acaconnects.org

GRANT SPELLMEYER

PRESIDENT AND CEO

GSPELLMEYER@ACACONNECTS.ORG

BRIAN HURLEY
CHIEF REGULATORY COUNSEL
BHURLEY@ACACONNECTS.ORG

www.cartesian.com

MICHAEL DARGUE
VICE PRESIDENT
MICHAEL.DARGUE@CARTESIAN.COM

SAMUEL KORNSTEIN
MANAGING DIRECTOR
SAMUEL.KORNSTEIN@CARTESIAN.COM